

# Platform Features Guide

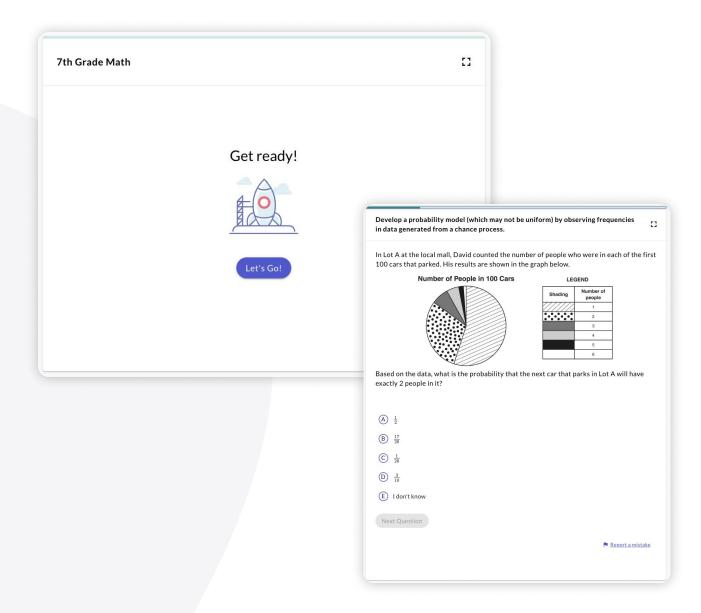
## Assessments and Self-Study

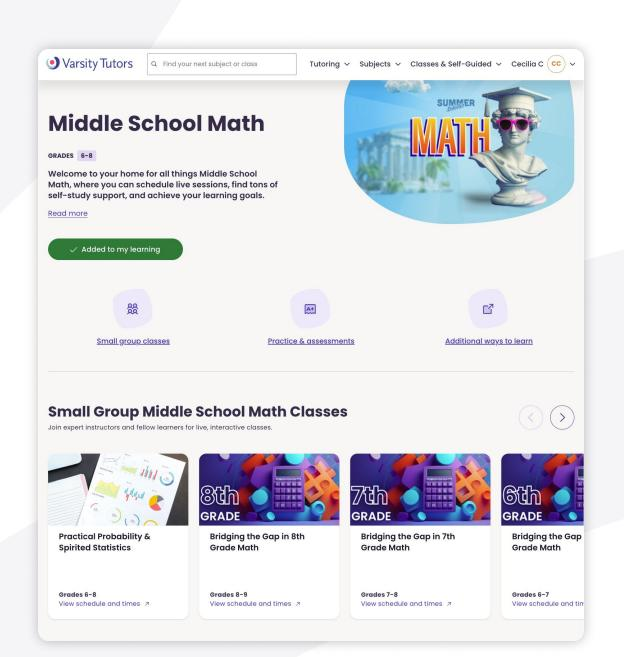
### WHAT IS IT?

• Assessments and Self-Study are tests, practice problems, and study tools that help you to begin learning in your area of interest, using all the Varsity Tutors resources available to you at your convenience.

#### **HOW DOES IT HELP?**

- You can take an assessment to test how well you know a subject.
- After finishing the assessment, you will receive a learning plan with recommended areas of focus so that you can use your time wisely to improve your skills.
- Then, you can engage in learning activities like recorded or live classes, 24/7 chat tutoring, practice problems, and other tools to study.
- Finally, when you're ready to see how much you've improved, you can retake the assessment test.







### **Platform Features Guide**

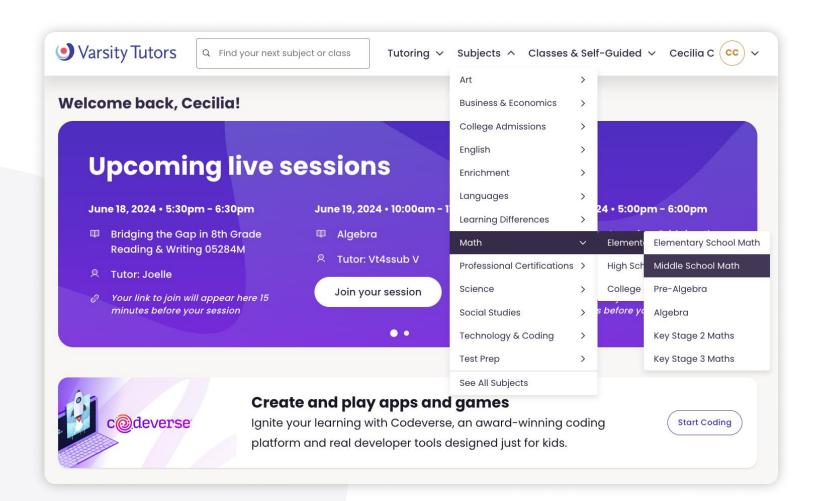
# Assessments and Self-Study

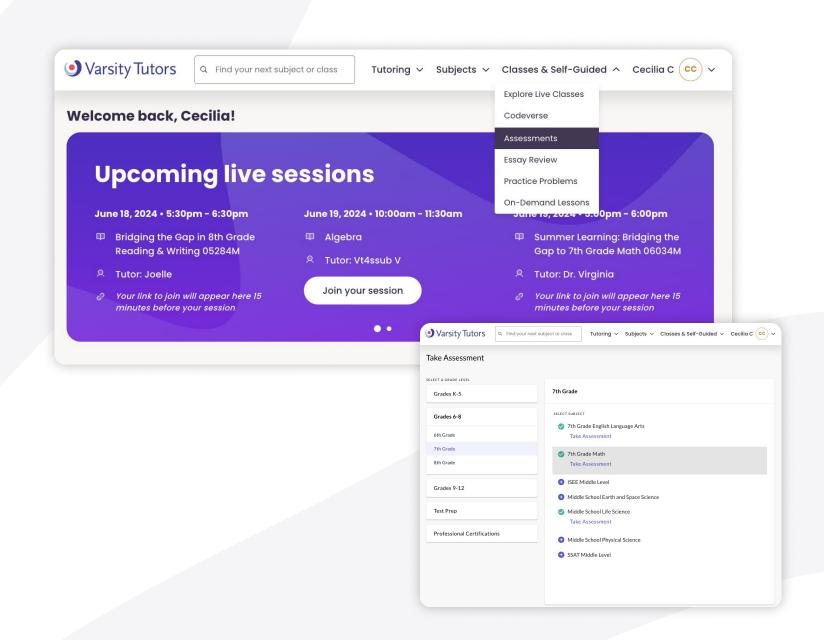
### HOW DO I GET TO IT: SUBJECT PAGE

- 1. Sign into Varsity Tutors
- 2. In the navigation bar, click on **Subjects**
- 3. Click on the subject that you'd like to learn
- 4. On the Subject details page, start by clicking on **(+Add to my learning)** 
  - a. Find all Live Classes, Video Lessons,
     Assessment tests, and Practice
     Problems related to this subject on this page

### HOW DO I GET TO IT: ASSESSMENTS PAGE

- 1. Sign into Varsity Tutors
- 2. In the navigation bar, click on Classes & Self-Guided, then on Assessments
- 3. Click on (+New Assessment)
- 4. Click on your grade level, then click on the subject you'd like to test yourself in, then click on **Take Assessment**
- 5. If you're ready to start now, click on (Let's Go!)
  - a. You can leave the assessment at any time and finish later, your progress will automatically be saved







## **Platform Features Guide**

# Assessments and Self-Study

#### **HOW DOES IT WORK?**

- Complete all the questions of the assessment test. Afterwards, you'll receive a summary of your results that will tell you what percent of skills you've mastered, what your strengths are, and where you need to focus your studies to successfully master the subject.
  - Tip: Write down the knowledge and skills you need to improve in
- Review the recommended learning plan that has been created for you
- You can also review which Questions you correctly and incorrectly answered by clicking Questions & Answers at the top of the page
- Next, you can either jump into practice problems by clicking (Start) at the bottom of the results page, or you can search for videos and classes that can help you learn the skills and knowledge you need to improve, and then come back to the results page to begin practice problems
- When you feel ready, you can start the assessment test again to see how much you've improved!
  - To retake the assessment, follow the instructions on the previous page in the section HOW DO I GET TO IT:
     ASSESSMENTS PAGE, then you will see the option to retake the assessment

